Journal of Architectural Research and Education (JARE) Vol.2 (1) 72-81 @Theresia Pynkyawati, Rd. Januargo Suwito, Helmi Firmansyah, M. Rachmabillah S. 2020 DOI: 10.17509/jare.v2i1.24106

SUSTAINABLE CONCEPT APPLICATION TO WASTEWATER TREATMENT IN NURI BUILDING AT Dr. M. SALAMUN BANDUNG HOSPITAL

Theresia Pynkyawati¹, Rd. Januargo Suwito², Helmi Firmansyah³, M. Rachmabillah S.⁴

^{1,2,3,4} Department of Architecture, National Institute of Technology, Bandung, Indonesia Corresponding author: <u>thres@itenas.ac.id</u>

		Article History:	
Received: 18 April	Revised: 24 April	Accepted: 28 April	Available online: 30 April
2020	2020	2020	2020

Abstract - Inpatient Installation Room (IRNA) is a facility that is owned by each hospital, which requires a source of clean water with a large capacity and produces large amounts of wastewater as well. Wastewater in the form of gray water, black water, or special wastewater can be treated before being discharged or reused as a source of recycle water. The main elements in the concept of sustainability are "reduce, reuse, and recycle", the concept can be applied to the building planning, one of which is the building utility system. The application of the concept of sustainability in the NURI building is found in the building wastewater treatment system (Gray water) as a source of recycle water that is used specifically for a flush on the toilet. The method used in this study is a descriptive method with a quantitative field data analysis approach, namely data on the number of building users, the capacity of clean water, wastewater, and recycle water, as well as the dimensions of the water reservoir. This study aims to determine and understand the effectiveness of the volume and use of space for reservoirs of clean water, wastewater, and recycle water in the building.

Keywords - Hospital, Wastewater, Recycle Water, Sustainability, NURI Building.

1. Introduction

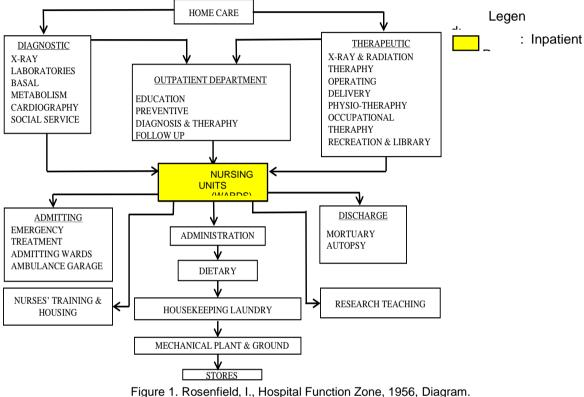
1.1 Background of Study

Regulation of the Minister of Health of the Republic of Indonesia concerning hospital environmental health requirements, states that: "Hospital is a means of health care, a gathering place for sick and healthy people, or can be a place of disease transmission and allow for environmental pollution and health problems" (Indonesian Minister of Health, 2004). Every hospital has an Inpatient Installation Room (IRNA) facility that requires a source of clean water with a large capacity to support all activities in it, especially the needs of patients such as bathing and defecating. The use of plenty of clean water will also produce large amounts of wastewater in the form of gray water, black water, and special wastewater. The application of the concept of Sustainable Building Utility refers to several aspects of green building development according to the Green Building Council of Indonesia (GBCI) one of which is "Water Conservation" and "Building & Environment Management" (GBCI, 2019). Dr. M. Salamun Bandung Hospital is one of the hospitals included in the class B general hospital classification. The IRNA room in this hospital is divided into 6 buildings, one of which is the NURI building with class III inpatient facilities. This building consists of 3 floors with 15 rooms, each containing 4 beds. The application of sustainable elements in this building is "reduce" by reducing wastewater that must be disposed and reducing the use of clean water, "reuse" by reusing wastewater (Gray water) for treatment, and "recycle" by recycling wastewater (Gray water) into a special source of water to flush the toilet in the NURI building.

The purpose of this study is to determine and understand the effectiveness of the volume and amount of space used for reservoirs of clean water, wastewater, and recycle water by applying the concept of sustainability to the building wastewater treatment system in the NURI building.

1.2 Hospital Function Zone

The zone in the hospital building is divided into several sections according to its function, the division of the zone has several different clean water requirements. According to Isadore Rosenfield in his book "Hospitals Integrated Design", the hospital building is divided into several zones as in Figure 1.



Source: Hospitals Integrated Design, pp. 39

2.Theoritical Framework

2.1 Sustainable Building Utility

Sustainable architecture is an architecture that meets the needs of the present without endangering the ability of future generations to meet their own needs, those needs differing from one community to another, from one region to another and is best when determined by the relevant community (Steele,1997).

Based on this understanding, it can be concluded that sustainable building utility is a concept that has the same core as sustainable architecture, but the concept is more conical in matters relating to the utility systems in buildings.

2.2 Clean Water

2.2.1 Clean Water Sources.

The main sources of clean water are divided into 3 categories, namely rainwater that seeps into the ground, lake water, and river water. There are 2 types of clean water distribution systems, namely the "Up Feed system" and the "Down Feed system" (Pynkyawati & Wahadamaputera, 2015, pp. 23-25). The up-feed system distributes water sourced from reservoirs located on the ground floor or underground (Figure 2), while the Down Feed system distributes water that is stored in reservoirs located on the upper floors using the help of a booster pump (Figure 3). In the down feed system, the ratio of volume to the upper reservoir and the lower reservoir is 1:2.

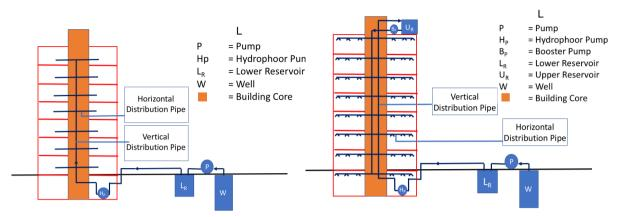
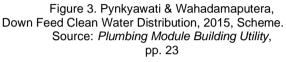


Figure 2. Pynkyawati & Wahadamaputera, Up Feed Clean Water Distribution, 2015, Scheme. Source: *Plumbing Module Building Utility*, pp. 26



Information:

2.2.2 Clean Water Needs.

To calculate the amount of clean water needs and reservoir dimensions needed, you can use the following formula (Pynkyawati & Wahadamaputera, 2015, pp. 33):

	a. Daily Total Clean Water Needs Volume (VT)		
Г		V/T	

VT = O	VT = Daily total clean water needs volume
b. Minimum Reservoir Volume (VR)	O = Number of people/day
VR =	KP = Active user needs VR = Minimum Reservoir
	VR = Minimum Reservoir Volume

The need for clean water can vary according to the function of the building, in hospital buildings especially in inpatient rooms the need for clean water is 500 liters/bed/day (SNI, 2005) which can be seen in table 1.

Table 1. Clean Water Needs According to Building Function, 2005

Building Users	Water Usage	Unit
Residential Home	120	Liter/occupant/day
Apartment	100	Liter/occupant/day
Dormitory	120	Liter/occupant/day
Hospital	500	Liter/patient bed/day
Elementary School	40	Liter/student/day
Junior High School	50	Liter/student/day
High School and Equivalent	80	Liter/student/day
Shop House	100	Liter/occupant and employee/day
Office/Factory	50	Liter/employee/day
Department Store	5	Liter/m ²
Restaurant	15	Liter/chair
Star Hotel	250	Liter/bed/day
Budget hotel/Lodging	150	Liter/bed/day
Theater/Cinema	10	Liter/chair
Multipurpose Building	25	Liter/chair
Train Station/Bus Terminal	3	Liter/passengers arrive and leave
Worship Places	5	Liter/person (not with ablution water)

Source: Reprinted from SNI (Indonesian National Standard). 03-7065-2005.

2.3 Wastewater

2.3.1 Types of Wastewater and Disposal Systems.

There are 4 types of wastewater, namely gray water, black water, stormwater, and special wastewater. The wastewater disposal system is divided into 8 types, including the city sewage system, the regular septic tank system, septic tank system with recharge, city septic tank and sewage system, septic tank and up-flow filter system, biotech septic tank system, sewerage system with joint treatment, and sewerage system with treatment per unit (Pynkyawati & Wahadamaputera, 2015, pp. 57-58).

2.2.2 Gray Water.

Every day 1 person discharges 124 liters of gray water (BPPT, 2014). Gray water can be directly disposed of or can be reprocessed into recycle water, gray water disposal channel that is water flowed through the junction box, then flows through up-flow filters and biotech filters, then the water flowed into the control basin until finally discharged into the city sewers as shown in Figure 4.

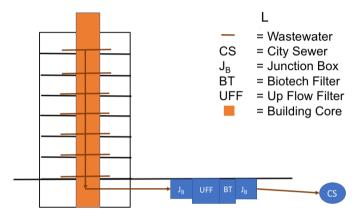


Figure 4. Pynkyawati & Wahadamaputera, Gray Water Disposal, 2015, Scheme. Source: *Plumbing Module Building Utility*, pp. 93

2.3.3 Recycled Water.

In general, processing gray water into recycled water consists of 3 methods, namely physical, chemical, and biological processing (March, Gual, & Orozco, 2004). The 3 wastewater treatment methods can be applied separately or can be combined.

- a. Physical Processing. This process is the initial stage of wastewater treatment before further treatment of wastewater is carried out, with the aim that large suspended and easily deposited materials or floating materials are set aside first. Some physical treatment processes that can be used for domestic gray water treatment include screening, sedimentation, flotation, and others.
 - The screening process is usually the first waste treatment unit to prevent solid material such as leaves and other objects that cannot be decomposed so that it does not interfere with the processing process at a later stage.
 - The sedimentation process id the deposition of colloidal particles and gravity is suspended on condition that the specific gravity of the particles is greater than the density of water. If smaller particles still found, the sedimentation process is usually accompanied by a coagulation process with the addition of coagulant to bind the particles so they can settle.
 - The flotation process is widely used to set aside floating materials such as oil and fat so as not to interfere with subsequent processing.
- b. Chemical Processing. Chemical wastewater treatment is usually done to remove particles that do not easily settle, heavy metals, phosphorous compounds, and toxic organic substances by applying certain chemicals needed. Some chemical treatment processes that can be used to treat gray water waste include coagulation-flocculation, ion exchange, and activated carbon.
- c. Biological Processing. This process is generally used for removing pollutants in the form of organic substances. Biological treatment is the most inexpensive and effective secondary treatment in removing organic substances present in wastewater.

The processed gray water into recycle water can be used for various needs, one of which is as a source of water to flush the toilet. Each person makes an average of 4 flushes in 1 day (Dietemann & Goodman, 2002).

3. Method

This research uses descriptive method with quantitative data analysis approach, where the analysis is done by comparing data in the form of the number of building users, calculations of the volume of clean water requirements, gray water discharge volume, recycle water volume, and the amount of space used for the reservoir, which is obtained at the observation location with the results of the analysis.

This comparison affects the calculation of the effectiveness of volume and use of space for the reservoir used in the NURI building by applying the concept of sustainability to the building wastewater treatment system (Gray water) as a special water source for flush on the toilet in the building.

4. Results and Study

4.1 Clean Water Volume

The number of beds in the NURI Building is 60 beds and for water needs in the inpatient room is 500 liters/bed/day (SNI,2005). Gedung NURI RSAU Dr. M. Salamun uses a Ground Water Tank (GWT) or lower reservoir which is made from Fiber Reinforced Polymer (FRP) located on the side of the building. The clean water needs in this building can be calculated as follows:

Clean water needs = O x KP

- = 60 beds x 500 liters/bed/day
- = 30.000 liters/day
- $= 30 \text{ m}^{3}/\text{day}.$

The total volume of clean water based on field data is 48 m^3 , which consists of 15 m^3 upper reservoir and 33 m^3 lower reservoir. The ratio of volume ratio for upper and lower reservoirs is 1: 2 (Pynkyawati & Wahadamaputera, 2015, pp. 23). Based on the results of the analysis conducted and using a ratio of 1: 2, the total volume of clean water needs in this building is 30 m^3 , which consists of 10 m^3 upper reservoir and 20 m^3 lower reservoir. The results of these calculations have a difference of 18 m^3 or equivalent to 37.5% of the data in the field totaling 48 m^3 , thus the data in the field meet the minimum volume requirements required. The difference is prepared as a water reserve for safety factors, namely the use of water outside the prediction that is situational so that it requires more space for spare.

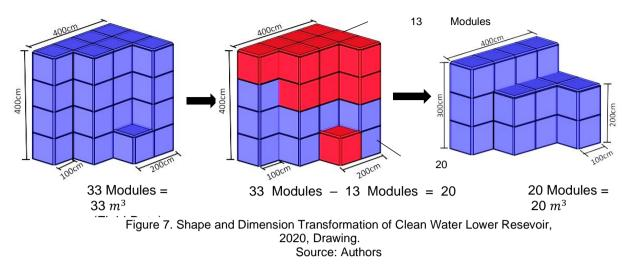
The upper and lower reservoirs in this building use the module form 1 m x 1 m x 1 m as inFigure 5, with the module arrangement in the lower reservoir following the shape of the land that tends to cone as shown in Figure 6.



Figure 5. Reservoir Module, 2020, Drawing. Source: Authors

Figure 6. Plan of Placement of a Clean Water Lower Reservoir, 2020, Drawing. Source: Authors

Based on the volume obtained from the analysis, the number of modules in the reservoir under clean water in the field is 13 more than the number of modules needed. This shows that the dimensions of the clean water reservoir in the field have met the needs of clean water capacity, with an additional capacity of 13 m^3 which can be seen in Figure 7.



The roof tank or upper reservoir is located on the roof floor of the building and uses the same material as the lower reservoir, FRP with dimensions of 3 m x 5 m x 1 m. The upper reservoir for clean water and recycled water are placed side by side on the roof floor of the building as can be seen in the floor plan in Figure 8 and the section in Figure 9.

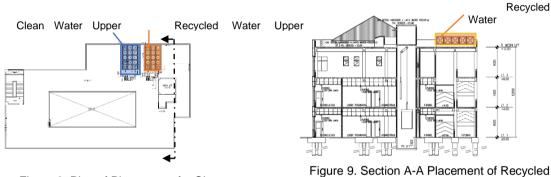


Figure 8. Plan of Placement of a Clean Water Lower Reservoir, 2020, Drawing. Source: Authors

Figure 9. Section A-A Placement of Recycled Water Upper Reservoir at the Building Rooftop, 2020, Drawing. Source: Authors

The upper reservoir also uses the same module as the lower reservoir, which is 1 m x 1 m x1 m with a rectangular module arrangement. Based on the volume obtained from the analysis, the number of reservoir modules for clean water in the field is more than 5 modules than the number of modules needed. This shows that the reservoir dimensions of clean water in the field have met the needs of clean water capacity, with an additional capacity of 5 m³ which can be seen in Figure 10.

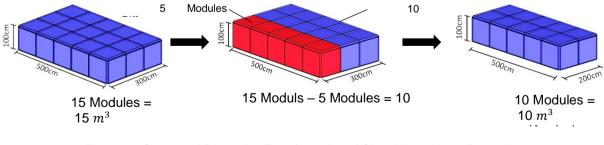


Figure 10. Shape and Dimension Transformation of Clean Water Upper Resevoir, 2020, Drawing. Source: Authors

4.2 Wastewater Volume

Wastewater (Gray water) sourced from the floor drain and sink is reused as a source of water to flush the toilet in the NURI Building. Gray water is channeled into a neutralization tub for treatment,

then treated water is flowed into an underwater recycle reservoir for storage. The water flows again into the reservoir over the recycle water and then distributed to each toilet in the NURI building. The number of beds in the NURI Building is 60 beds each for 1 patient and 1 patient guard, so the total number of NURI Building users is 120 persons. On average 124 liters of gray water are discharged by 1 person every day (BPPT, 2014), then the volume of gray water that is recirculated for toilet flushes in 1 day can be determined from the following calculation: Total quantity of gray water

= Quantity of grav water/person/day x O

= 124 liters/person/day x 120 people

- = 14.880 liters/dav
- $= 14.88 \text{ m}^{3}/\text{dav}$
- \approx 15 Modules

Based on the above calculation, the total amount of gray water recirculated for toilet flush in the NURI Building every day is 14.88 m³. The minimum storage capacity needed is 14.88 m³ or equivalent to 15 reservoir modules.

4.3 Recycled Water Volume

There are many types of toilets that can be used in buildings, the types of toilets used in this building are toilets that use water tanks with a capacity of 5-6 liters for each flush. Each person makes an average of 4 flushes in 1 day (Dietemann & Goodman, 2002). Therefore, the total volume of recycled water used for flush toilet in one day is: Needs of water for daily flushing

= O x tank capacity/flush x total flush/person/day

= 120 people x 6 liters x 4 flush/person/dav

- = 2.880 liters/day
- $= 2.88 \text{ m}^{3}/\text{day}$
- \approx 3 Modules

Based on the above calculation, the requirement for recycled water volume used for toilet flush is 2.88 m³ with a minimum storage capacity equivalent to 3 reservoir modules.

The recycle underwater reservoir is placed next to the underwater reservoir and the Wastewater Treatment Plant (WWTP) is placed in the site area as shown in Figure 11.

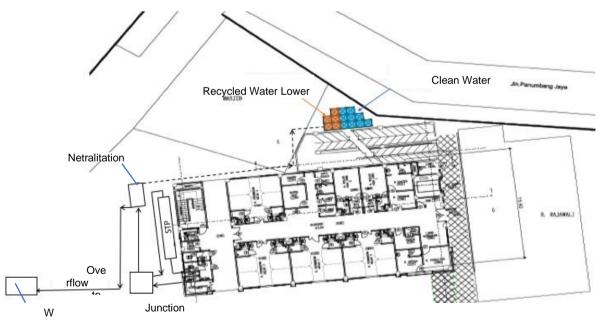


Figure 11. Plan of Placement of a Water Lower Reservoir and WWTP, 2020. Drawing.

Source: Authors

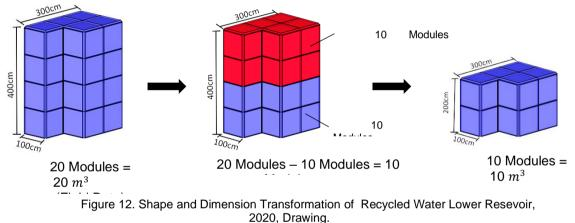
The volume of recirculated gray water is greater than the volume of water needed to flush the toilet. In the initial plan, the recycled water was not only used to flush the toilet, but it would also be used to water the plants, but it was feared that if there was a tap in the park, ordinary hospital visitors would use the faucet in the park to wash their hands so that when the implementation of the plan was not carried out.

In the field data, the recycled water reservoir has a maximum total capacity of 35 m^3 consisting of 15 m^3 upper reservoir and 20 m^3 lower reservoir. The ratio of volume ratio for upper and lower reservoirs is 1: 2 (Pynkyawati & Wahadamaputera, 2015, pp. 23). Based on the results of the analysis and using a ratio of 1: 2, the total volume of recycle water reservoir needed is 15 m^3 or equivalent to 15 modules consisting of 5 m^3 upper reservoir and 10 m^3 lower reservoir. The results of the analysis have a difference of 20 m^3 or equivalent to 57.14% of the field data totaling 35 m^3 , thus the data in the field meet the minimum volume requirements required.

When the reservoir is full, the recycled water that is not accommodated will be discharged through an overflow pipe to the WWTP in the site area. The average total volume of recycled water that is discharged to WWTP every day is:

Wasted recycled water volume = Total amount of gray water - Water needs for toilet flush/day

Based on the above calculation, the average total volume of recycled water discharged to the WWTP every day in a full reservoir state is 12 m^3 . Efficient use of clean water for toilet flush that has been replaced by recycled water is 2.88 m³ per day. The recycled water lower reservoir based on the analysis has a volume of 10 m^3 , the volume is smaller than the field data which is a difference of 10 m^3 which can be seen in Figure 12.



Source: Authors

The roof tank or upper reservoir for recycled water is located on the roof floor of the building which can be seen in Figure 13, and uses the same material as the lower reservoir, FRP with dimensions of 3 m x 5 m x 1 m. Based on the analysis of reservoir water recycle, the volume has a volume of 5 m³, the volume is smaller than the field data, with a difference of 10 m³, which can be seen in Figure 14.

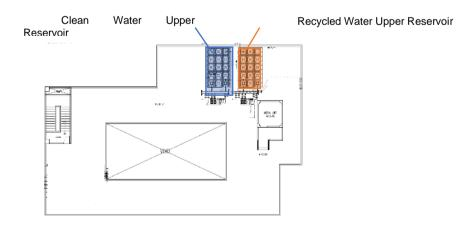
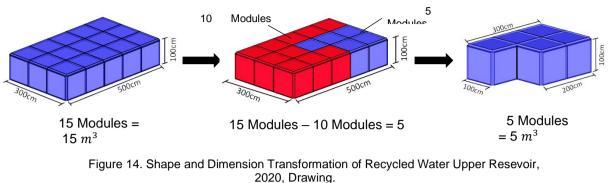


Figure 13. Plan of Placement of a Recycled Water Upper Reservoir, 2020, Drawing. Source: Authors



Source: Authors

4.4 Wastewater Treatment System

The flow of wastewater treatment (Gray water) sourced from the floor drain and sink flows through the junction box to the neutralization tank for treatment. Treated water flows into the recycled water lower reservoir to be collected. The recycled water then flows into the upper reservoir and then distributed as a source of water to flush each toilet in the NURI Building. When the recycled water reservoir is full, the recycled water from the neutralization tank that is not accommodated in the reservoir is immediately discharged through the overflow pipe to the WWTP in the site area as in Figure 15.

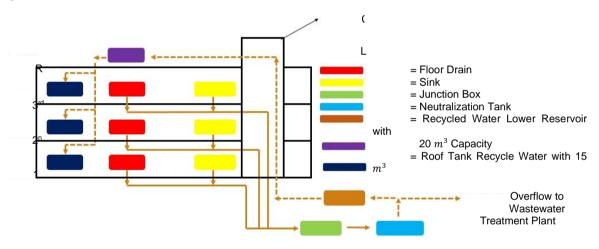


Figure 15. Gray Water Processing and Recycled Water Distribution, 2020, Scheme. Source: Authors

The wastewater treatment method (Gray water) in the NURI building uses a physical treatment method with a neutralization tank. The physical processing processes include screening, sedimentation, and flotation (March, Gual, & Orozco, 2004). The recycled water produced from the treatment process is used specifically only as a source of water to flush the toilet. Water sources for jet washer needs in each toilet still use clean water sources.

5. Conclusion

The conclusions that can be drawn based on the results of the analysis related to several factors in the NURI Building that meet the sustainable concept, including:

- 1. The application of the concept of sustainable building utility in this building is found in the treatment and utilization system of building wastewater which only treat gray water as a source of water for flush systems in the toilet, to minimize the use of clean water and also minimize the quantity of wastewater that is wasted.
- 2. The difference in the volume of clean water requirements based on the results of the analysis is 18 m³ or equal to 37.5% of the field data. The difference is prepared as a water reserve for safety factors, namely the use of water outside the prediction that is situational so that it requires more space for storage. The addition of the dimensions of the lower reservoir for safety needs is done

vertically because there is no available space on the ramp side of the building, while the addition of the upper reservoir dimension is done horizontally because there is still space on the roof floor of the building.

- 3. The difference in the total volume of recycle air based on the results of the analysis is 20 m³ or equal to 57.14% of the field data. In the initial plan, the recycled water was not only used to flush the toilet, but it would also be used to water the plants, but it was feared that if there was a tap in the park, ordinary hospital visitors would use the tap in the park to wash their hands, so that when the implementation of the plan was not carried out. When the reservoir is full, the recycled water that is not accommodated will be discharged through an overflow pipe to the WWTP in the site area. The average total volume of recycled water discharged to the WWTP every day is 12 m³.
- 4. The efficient use of clean water for the toilet flush that has been replaced by recycled water is 2.88 m³ per day. Placement of the lower reservoir for both clean water and recycle water utilizes the remaining space in the site area so that the use of space at the site becomes more effective.

6. Acknowledgment

This journal of architectural research was created to describe the results of research that has been done. Let the writing team thank you profusely to: (1) Staff of PT. Total Cakra Alam who has been willing to provide complete data to the authors for this architectural journal. (2) Dr. M. Salamun Bandung Hospital who has been willing to allow us to make NURI building as the object of research for this architectural journal.

7. References

Regulation of the Minister of Health of the Republic of Indonesia No. 1204/MENKES/SK/X/2004.

GBCI (Green Building Council Indonesia). (2019, October 29). Greenship. Retrieved from https://www.gbcindonesia.org/greenship

Rosenfield, I. (1956). Hospitals Integrated Design Second Edition. Michigan: Reinhold.

- Steele, J. (1997). Sustainable Architecture: Principles, Paradigms, and Case Studies. New York: Mc-Graw Hill.
- Pynkyawati, T., & Wahadamaputera, S. (2015). *Utilitas Bangunan Modul Plumbing* [Plumbing Module Building Utility]. Jakarta: Griya Kreasi.

SNI (Indonesian National Standard). 03-7065-2005.

BPPT (Technology Assessment and Application Agency). (2014).

- March, J.G., Gual, M., Orozco, F. (2004). *Experiences on Greywater Re-use for Toilet Flushing in a Hotel* (Vol. 164, No. 3, pp. 241-247). Mallorca Island, Spain: Desatination.
- Dietemann, A., Goodman, J. (2002). Overview of Retrofit Strategie-a guide for Apartment Owners and Managers. San Fransisco, CA: Water Resources Engineering Inc.